Tips for your Curriculum Vitae

Cindy M. Ku, MD

Associate Residency Program Director

Department of Anesthesia, Critical Care, and Pain Medicine

Beth Israel Deaconess Medical Center

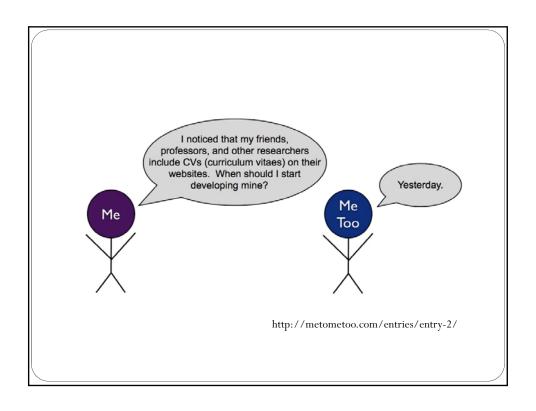





"Can you send me your updated CV?"



CV vs. Resume CV - "Living Document" Resume - "Cliff Notes" Detailed • Highlights with Pertinents Personal Profile • Education • Work Experience Education • Employment/Experience • 1-2 pages • Grants/Honors/Awards Cover letter Publications Academia References





2. Keep chronological order

- Start wih Beginning
- Be Consistent!
- Group multiple recurrences
- Include months when important



3. (Almost) Everything Matters!

- Letters to Editors
- Scholarship without authorship
- Non-peer reviewed scholarship
- Unfunded projects!
- Clinical Guidelines
- Community outreach
- Education materials for patients and families
- Education for allied professionals
- Small scale teaching ask how it should be labeled!

4. But don't go WAY back just for fluff.....



Medical school and Postgraduate Training

- keep to extraordinatry accolades



5. Double check the Category!



- Local vs. Regional (vs. National vs. International)
- Be careful and clear on Sponsorship
- Do not list twice!

6. Don't forget Mentoring




7. Own the gaps

- Be truthful
- Address this in separate narrative / Cover letter
- Highlight what you did during the gaps related to your work

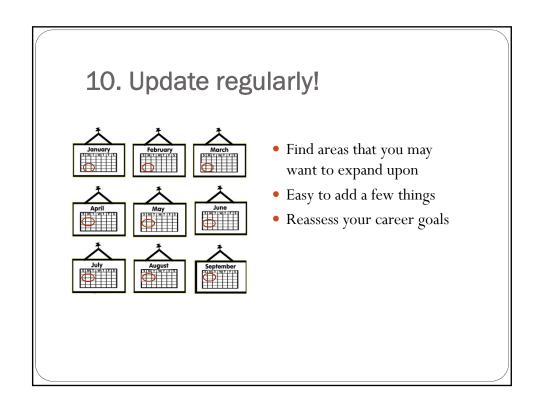
8. A Narrative?

- Your time to shine!
- Sum up your CV past, present, future
- Share your vision and ideas









What About a Cover Letter?

- $\bullet \ \ Highlight \ pertinent \ points \ in \ your \ CV!$
- Talk up your strengths



Start Today!

